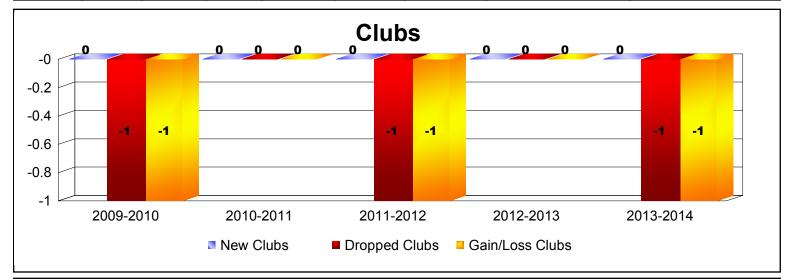
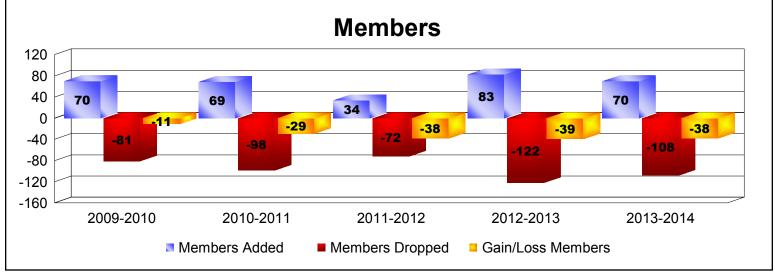
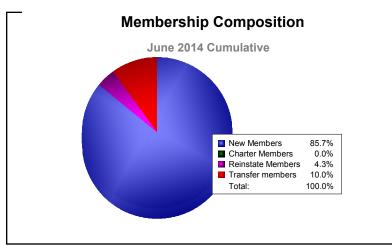
District 104 G

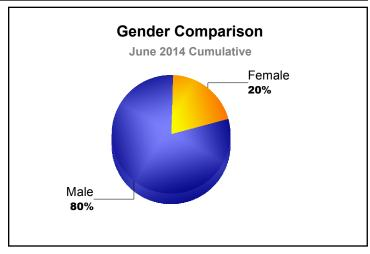
As of June 2014 Cumulative

Year	New Clubs	Dropped Clubs	Gain/ Loss Clubs	New Members	Charter Members	Reinstate Members	Transfer Members	Total Member Added	Total Members Dropped	Gain/ Loss Members
2009-2010	0	-1	-1	63	0	3	4	70	-81	-11
2010-2011	0	0	0	67	0	1	1	69	-98	-29
2011-2012	0	-1	-1	31	0	1	2	34	-72	-38
2012-2013	0	0	0	81	0	1	1	83	-122	-39
2013-2014	0	-1	-1	60	0	3	7	70	-108	-38
Average	0	-1	-1	60	0	2	3	65	-96	-31









MBR0065 Page 1 of 1 9/2/2014 12:29:29PM